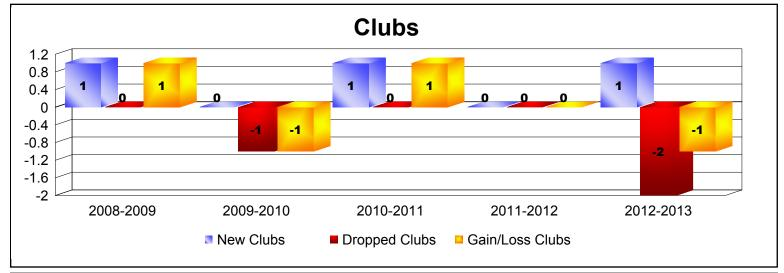
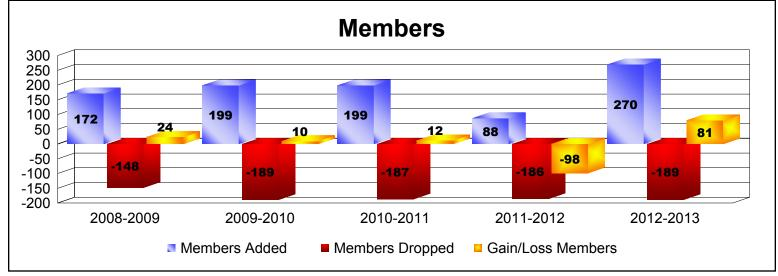
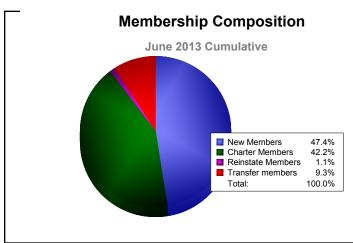
District 23 B

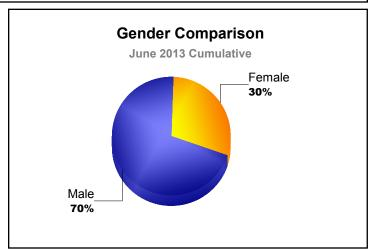
As of June 2013 Cumulative

Year	New Clubs	Dropped Clubs	Gain/ Loss Clubs	New Members	Charter Members	Reinstate Members	Transfer Members	Total Member Added	Total Members Dropped	Gain/ Loss Members
2008-2009	1	0	1	140	23	6	3	172	-148	24
2009-2010	0	-1	-1	174	10	12	3	199	-189	10
2010-2011	1	0	1	122	51	13	13	199	-187	12
2011-2012	0	0	0	84	0	2	2	88	-186	-98
2012-2013	1	-2	-1	128	114	3	25	270	-189	81
Average	1	-1	0	130	40	7	9	186	-180	6









MBR0065 Page 1 of 1 9/12/2013 11:18:32AM